APPENDIX A

APPROVED MATERIALS LIST FOR MANUFACTURED, SINGLE-FAMILY, DETACHED DWELLING UNITS

The following siding materials are approved for usage on manufactured, single-family, detached dwelling units:

A.	Residential aluminum lap siding,
B.	Residential vinyl lap siding,
C.	Cedar or other wood siding,
D.	Wood grain, weather resistant, press board siding,
E.	Stucco siding,
F.	Brick or stone siding.
The fo	ollowing roofing materials are approved for usage on manufactured, single-family detached dwelling units:
A.	Asbestos shingles on a roof pitched according to the design specifications of the shingles,
B.	Fiberglass shingles on a roof pitched according to the design specifications of the shingles,
C.	Shake shingles on a roof pitched according to the design specifications of the shingles,
D.	Asphalt shingles on a roof pitched according to the design specifications of the shingles,
E.	Tile materials on a roof pitched according to the design specifications of the materials.
	ollowing materials are approved for usage on perimeter walls and permanent foundations for factured, single-family detached dwelling units:
A.	Brick,
B.	Concrete blocks,
C.	Concrete,
D.	Wood (if wood foundations are currently permitted).

APPENDIX B

Amended August 2023

FEE SCHEDULE

Improvement Location Permit for Primary Buildings\$20.00
Administrative Appeal\$125.00
Use Variance\$200.00
Developmental Variance \$125.00
Request to Modify Commitment\$125.00
Conditional Use Permit\$20.00
Amendment
Rezoning\$200.00
PUD Preliminary Site Plan Approval
PUD Major Change\$200.00
PUD Minor Change\$100.00
PUD Final Site Plan Approval\$100.00
Plat/Public Way Vacation\$175.00
Minor Subdivision\$200.00
Major Subdivision Primary
Major Subdivision – Secondary\$150.00
Technical Meeting \$200.00
Written Verifications: zoning, floodplain, legal non-conforming, etc\$40.00/property

DIAGRAM #1

A = Corner lot

B = Interior lot

C = Through or double frontage lot

D = Reverse fromage lot

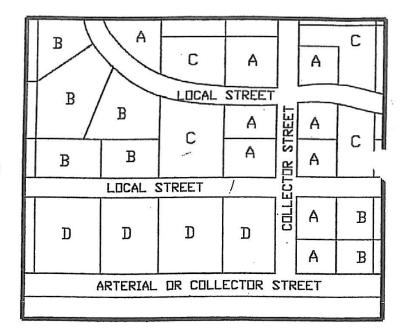


DIAGRAM #2

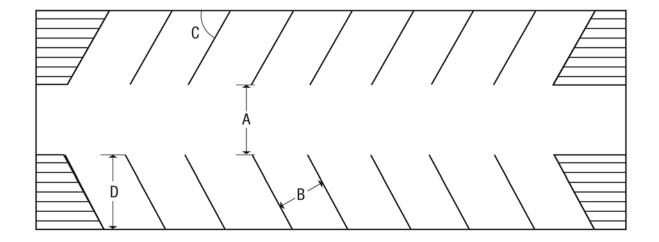


DIAGRAM #3

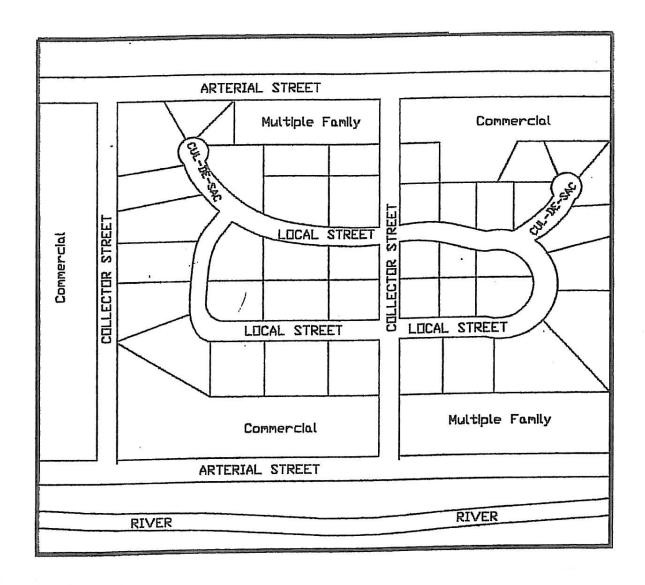


DIAGRAM #4

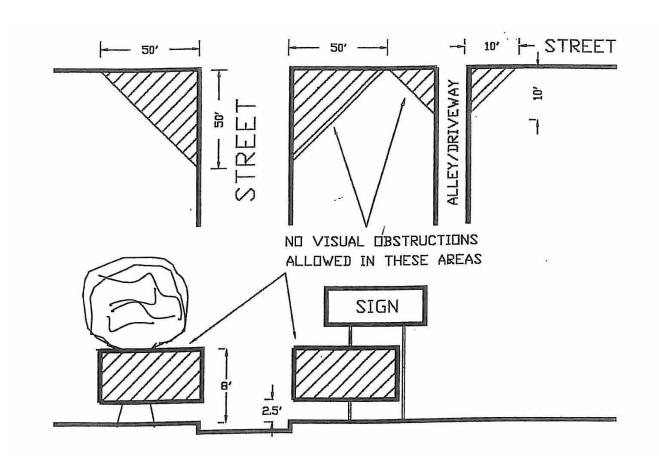


DIAGRAM #5 (reserved)

APPENDIX D

ORDINANCE NUMBER 3011, AS AMENDED BY:

Ordinance No. 3337, passed and adopted on the 7th day of February 1989.

Ordinance No. 3440, passed and adopted on the 13th day of November 1990.

Ordinance No. 3466, passed and adopted on the 6th day of August 1991.

Ordinance No. 3506, passed and adopted on the 12th day of May 1992.

Ordinance No. 3572, passed and adopted on the 4th day of May 1993.

Ordinance No. 3585, passed and adopted on the 7th day of September 1993.

Ordinance No. 3592, passed and adopted on the 7th day of September 1993.

Ordinance No. 3597, passed and adopted on the 5th day of October 1993.

Ordinance No. 3640, passed and adopted on the 4th day of October 1994.

Ordinance No. 3653, passed and adopted on the 3rd day of January 1995.

Ordinance No. 3767, passed and adopted on the 1st day of July 1997.

Ordinance No. 3792, passed and adopted on the 7th day of October 1997.

Ordinance No. 3832, passed and adopted on the 4th day of August 1998

Ordinance No. 3902, passed and adopted on the 6th day of July 1999.

Ordinance No. 3920, passed and adopted on the 7th day of December 1999

Ordinance No. 3958, passed and adopted on the 11th day of July 2000.

Ordinance No. 3984, passed and adopted on the 5th day of December 2000.

Ordinance No. 4149, passed and adopted on the 3rd day of June 2003.

Ordinance No. 4206, passed and adopted on the 2nd day of March 2004.

Ordinance No. 4234, passed and adopted on the 3rd day of August 2004.

Ordinance No. 4276, passed and adopted on the 4th day of January 2005.

Ordinance No. 4278, passed and adopted on the 12th day of April 2005.

Ordinance No. 4293, passed and adopted on the 3rd day of May 2005.

Ordinance No. 4319, passed and adopted on the 4th day of October 2005.

Ordinance No. 4325, passed and adopted on the 20th day of December 2005.

Ordinance No. 4338, passed and adopted on the 7th day of February 2006.

Ordinance No. 4355, passed and adopted on the 6th day of June 2006.

Ordinance No. 4394, passed and adopted on the 3rd day of October 2006

Ordinance No. 4399, passed and adopted on the 8th day of November 2006

Ordinance No. 4403, passed and adopted on the 19th day of December 2006

Ordinance No. 4469, passed and adopted on the 22nd day of January 2008.

Ordinance No. 4471, passed and adopted on the 8th day of January 2008.

Ordinance No. 4474, passed and adopted on the 22nd day of January 2008.

Ordinance No. 4482, passed and adopted on the 15th day of April 2008.

Ordinance No. 4489, passed and adopted on the 20th day of May 2008.

Ordinance No. 4496, passed and adopted on the 1st day of July 2008.

Ordinance No. 4502, passed and adopted on the 2nd day of September 2008.

Ordinance No. 4515, passed and adopted on the 6th day of January 2009

Ordinance No. 4523, passed and adopted on the 6th day of January 2009.

Ordinance No. 4528, passed and adopted on the 13th day of February 2009.

Ordinance No. 4538, passed and adopted on the 16th day of June 2009.

APPENDIX D (continued)

ORDINANCE NUMBER 3011, AS AMENDED BY:

Ordinance No. 4603, passed and adopted on the 7th day of September 2010.

Ordinance No. 4595, passed and adopted on the 19th day of October 2010.

Ordinance No. 4623, passed and adopted on the 4th day of January 2011.

Ordinance No. 4642, passed and adopted on the 5th day of July 2011.

Ordinance No. 4691, passed and adopted on the 10th day of July 2012.

Ordinance No. 4717, passed and adopted on the 4th day of December 2012.

Ordinance No. 4865, passed and adopted on the 3rd day of May 2016.

Ordinance No. 4866, passed and adopted on the 17th day of May 2016.

Ordinance No. 4879, passed and adopted on the 11th day of October 2016.

Ordinance No. 4898, passed and adopted on the 11th day of April 2017.

Ordinance No. 4972, passed and adopted on the 17th day of July 2018.

Ordinance No. 4990, passed and adopted on the 4th day of December 2018.

Ordinance No. 5057, passed and adopted on the 29th day of September 2020.

Ordinance No. 5162, passed and adopted on the 7th day of August 2023.

Ordinance No. 5180, passed and adopted on the 25th day of March 2024.

APPENDIX E

			ABLE Cermittee					9)					
USE		(2 2	01111100				STRIC						
	A-1	R-1	R-1S	R-2	R-3	R-4	B-1	B-2	B-3	B-4	M-1	M-2	WCSL OVERLAY DISTRICT
Adult Arcade									C				
Adult Bookstore, Adult Novelty Store and/or Adult Video									С				
Adult Business									С				
Adult Cabaret									С				
Adult Entertainment Center									С				
Adult Motel									С				
Adult Theater									С				
Air Cargo Services												P	
Aircraft Dealers												P	
Aircraft Maintenance and Service												P	
Aircraft Storage												P	
Airports												С	
Ambulance Services									P				
Amusement Centers (Video Arcades)									С	P			
Animal Clinics and Hospitals (No Outside Pens or Runs)									С		С	С	
Animal Clinics and Hospitals (With Outside Pens or Runs)											С	С	
Apiaries (Bee Keeping)	P												
Appliance Dealers, Household Sales and Service, Retail								P	P	P	P	P	
Armored Car Services									P		P	P	
Art Dealers								P	P	P			
Art Galleries								P	P	P			
Asphalt Product Manufacturing and/or Batch Plants												С	
Auction Houses (Agricultural and Livestock)	С												
Auction Houses (Non-Agricultural)									P		P	P	
Auditoriums (When Not Part of a School)								P	P		P	Р	
Automobile Body Shops									С		P	P	
Automobile Dealers, New and Used, and Associated Services									P		P	Р	

			ABLE C										
USE		(P = P)	ermitte	a Use;	C = C0		nai Use ISTRIC						
	A-1	R-1	R-1S	R-2	R-3	R-4	B-1	B-2	B-3	B-4	M-1	M-2	WCSL OVERLAY DISTRICT
Automobile Dismantling and Impoundment Yards												С	
Automobile Glass, Installation and Sales									P		P	P	
Automobile Parts and Supplies Sales									P		P	P	
Automobile Repairs (Without Gas Pumps, Major Repair)									С		P	P	
Automobile Service Stations (See Gasoline Service Stations)													
Automobile Washing and Waxing Facilities									P		P	P	
Bakeries, Non-Retail											P	P	
Bakeries, Retail							P	P	P	P			
Barber Shops							P	P	P	P			
Bars, Lounges, Taverns and Nightclubs								P	P	P			
Beauty Shops							P	P	P	P			
Beverage Distributors (Including Soft Drinks, Beer, Wine and Liquor)											P	P	
Bicycle Sales and Service							P	P	P	P	P	P	
Boarding Houses			С		P								
Boat Sales and Service									P		P	P	
Boat Storage (Inside Only)									P		P	P	
Boat Storage (Inside and Outside)											P	P	
Bottling Companies											P	P	
Broadcasting Studios								P	P		P	P	
Bus Garages											P	P	
Bus Terminals								С	С	С			
Campgrounds	С												
Catalogue Sales								P	P	P			
Cemeteries	С	С	С	С	С								
Chemical Manufacturing and/or Processing												С	
Child Care Centers	С	С	С	С	С	С	С	С	С	С	С	С	

TABLE OF PERMITTED USES (P = Permitted Use; C = Conditional Use)														
USE	T T	$(\mathbf{P} = \mathbf{P})$	ermitte	d Use;	$\mathbf{C} = \mathbf{C}0$		nal Use ISTRIC							
002	A-1	R-1	R-1S	R-2	R-3	R-4	B-1	B-2	B-3	B-4	M-1	M-2		WCSL OVERLAY DISTRICT
Child Care Homes (In-Home Child Care)	С	С	С	С	С	С	С	С						
Churches, Chapels, Temples, Synagogues and Auxiliary Uses	С	С	С	С	С	С	С	С	С	С	С	С		
Cleaning Plants, Dry Cleaning and Laundries								P			P	P		
Cleaning Plants, Pick-up and Self- Service Laundries						P	P	P	P	P				
Clubs and Lodges (Not Including Gun Clubs)								P	P		P	P		
Community Centers		С	С	С	С	С								
Concrete Products and Bricks (Including Batch Plants, Outside Storage)												С		
Confined Feeding Operations	С													
Construction Equipment, Heavy Duty, Sales and Service											P	P		
Contractors' Materials and Supplies (Inside Storage Only)									P		P	P		
Contractors' Materials and Supplies (Outside Storage)									С		P	P		
Convents and Monasteries		С	С		С									
Culture Centers								P	P					
Dairy Products and Processing											P	P		
Department Stores								P	P	P				
Drive-In Establishments (Uses not in this Table)									С					
Drug Stores and Pharmacies							P	P	P	P				
Dry Goods Stores								P	P	P				
Dwelling Units, Manufactured Home, Type I	P	P	P	P	Р	P								
Dwelling Units, Manufactured Home, Type II						P								
Dwelling Units, Mobile Home						P								
Dwelling Units, Modular Homes	P	P	P	P	P	P								
Dwelling Units, Multi-Family			С		P			С						
Dwelling Units, Single-Family	P	P	Р	P	Р	P		С						
Dwelling Units, Single-Family, Attached			С	P	P			С						
Dwelling Units, Two-Family			С	P	P			С						

			ABLE C					`					
USE		(P = P)	ermitte	d Use;	C = Co		nal Use ISTRIC						
USE	A-1	R-1	R-1S	R-2	R-3	R-4	B-1	B-2	B-3	B-4	M-1	M-2	WCSL OVERLAY DISTRICT
Electrical and Plumbing Sales, Retail (No Outside Storage)								P	P	P	P	P	
Electrical and Plumbing Sales, Wholesale (Including Outside Storage)									С		P	P	
Extraction and Related Industries												С	
Family Care Centers					С			С	С		С		
Family Care Homes (Six or Fewer Occupants)		С	С	С	С								
Farm Implement Sales and Service (Including Outside Storage)									С		P	P	
Farming, General	P	P	P								L		
Feed, Fertilizer and/or Seed Sales, Retail and Wholesale									С		P	P	
Fertilizer Manufacturing												С	
Fire Stations	P	P	P	P	P	P	P	P	P	P	P	P	
Fireworks, Sale of									P	P	P	P	
Floor Covering and Draperies								P	P	P	P	P	
Food Processing and Packaging											P	P	
Food Stores, Retail							P	P	P	P			
Foundries												P	
Freight Terminals											P	P	
Funeral Homes								P	P				
Furniture Refinishing and Stripping									P		P	P	
Furniture Stores							P	P	P	P			
Furrieries, Fur Shops and Storage								P	P	P			
Garden and Lawn Supply Stores								P	P	P	P	P	
Gas - Liquefied Petroleum, Bottled, and Bulk Storage and Manufacturing												С	
Gasoline Service Stations (Major Repair)									С		С		
Gasoline Service Stations (Minor Repair Only)								С	С	С	С		
Glass Distributors											P	P	

TABLE OF PERMITTED USES (P = Permitted Use; C = Conditional Use)														
USE		(I – I	CI IIIIII	u USE;	<u>. – ct</u>		ISTRIC							
	A-1	R-1	R-1S	R-2	R-3	R-4	B-1	B-2	В-3	B-4	M-1	M-2		WCSL OVERLAY DISTRICT
Glass Sales, Retail								P	P	P				
Golf Courses (Quasi-Public)	С	С	С											
Grain Elevators												P		
Grazing and Pasturage	С													
Greenhouses, Commercial	P								P		P	P		
Greenhouses, Private	С	С	С	С	С	С								
Grocery Stores, Retail							P	P	P	P				
Group Care Homes (7 to 12 Occupants)	С	С	С	С	С	С								
Group Housing Quarters (Dormitories, etc.)			С		С				P					
Gun Clubs								С	С		С	С		
Gun Sales								P	P	P	P	P		
Gunsmith Shops (Repair Only)								P	P					
Hardware Stores								P	P	P				
Heating and Air Conditioning Sales and Service								P	P	P	P	P		
Heliports											С	С		
Home Occupations	P	P	P	P	P	P	P	P	P	P	P	P		
Hospitals, Institutions and Sanitariums									С					
Hotels								P	P					
Hotels, Apartment								P	P					
Ice Manufacturing Plants											P	P		
Interior Decorating Stores								P	P	P				
Junkyards												С		
Kennels (With Outside Runs or Pens)	С								С		С	С		
Land Reclamation Projects	С	С	С	С	С	С	С	С	С	С	С	С		
Landscaping Companies, Non-Retail Sales	P	P	P											
Landscaping Companies, Retail Sales									P		P	P		
Laundries, Commercial Plant								P	P		P			
Laundries, Pick-Up and Self- Service Coin-Operated						P	P	P	P	P				

			ABLE Cermittee					·)					
USE		(1 - 1	Crimitic	u ese,	<u>c - cc</u>		ISTRIC						
	A-1	R-1	R-1S	R-2	R-3	R-4	B-1	B-2	В-3	B-4	M-1	M-2	WCSL OVERLAY DISTRICT
Lawn Mower Sales and Service (Including Small Garden Tractors)									P	P	P	P	
Library, Branch		С	С	С	С	С	P			P			
Library, Main								P	P				
Liquor Stores (Package), Retail								P	P	P			
Locksmith Shops								P	P	P			
Lodging Houses			С		P								
Lumber Yards											P	P	
Machine Shops											P	P	
Marinas									P		P		
Massage Establishments									С				
Meat and Poultry Packing and Processing											С	С	
Metal Stamping Plants											P	P	
Millwork Plants (Wood)											P	P	
Mining												С	
Mobile Home Parks						P							
Mobile Home Subdivisions						P							
Mobile/Modular Homes and Recreational Vehicle Manufacturing											P	P	
Mobile Home, Manufactured Home and Recreational Vehicle Sales and Service									P		P	P	
Model Homes (Sales Office, Temporary)		С	С	С	С	С							
Monument Sales (Inside Display and Storage)								P	P	P			
Monument Sales (Including Outside Display and Storage)									P		P	P	
Mortuaries								P	P				
Motels	1								P				
Motorcycle & Moped Sales and Service									P	P	P	P	
Non-permanent Food Vendor									С	С			
Nursing Homes			С		С				С				
Nurseries, Non-Retail Sales	P												
Offices (Except as Otherwise Provided for in this Table)													

			ABLE C					`					
USE		(P = P	ermittee	a Use;	C = C0		STRIC						
602	A-1	R-1	R-1S	R-2	R-3	R-4	B-1	B-2	B-3	B-4	M-1	M-2	WCSL OVERLAY DISTRICT
Offices, Business							С	P	P	P	P	P	
Offices, Corporate							С	P	P	P	P	P	
Offices, Chiropractor							С	P	P	P			
Offices, Financial (No Drive-In Facilities)							С	P	P	P			
Offices, Financial (With Drive-In Facilities)								P	P	P			
Offices, Governmental							С	P	P	P			
Offices, Medical							С	P	P	P			
Offices, Organizational (Civic, Social, Service, Fraternal, Business, Labor, Professional and							С	P	P	P			
Religious) Offices, Professional							C	P	P	P			
Offices, Real Estate							C	P	P	P			
Package Liquor Stores, Retail								P	P	P			
Paint Stores								P	P	P			
Paper Products Manufacturing											С	С	
Parking and Storage of Large											P	P	
Vehicles						D		D	D		D	D	
Parking Garages and Lots, Except for Parking and Storage of Large Vehicles, (Parking Other than that Required for Principal Use)						P		P	P		P	P	
Parks, Playgrounds, Tot Lots and Public Golf Courses	С	С	С	С	С	С	С	С	С	С	С	С	
Pawnshops and Secondhand Stores								P	P	P			
Pet Shops and Animal Grooming (Without Pet Boarding)								P	P	P			
Photo Pick-Up Stations							P	P	P	P			
Photo and Camera Supplies								P	P	P			
Photographic Studios								P	P	P			
Planned Developments													
Plastic Molding and Fabrication Plants											P	P	
Police Stations								P	P	P	P	P	
Poultry Dressing, Packing and Processing											С	С	

			ABLE C					١					
USE		(r = P	ei mitte	ı ose;	<u> </u>		ISTRIC						
652	A-1	R-1	R-1S	R-2	R-3	R-4	B-1	B-2	B-3	B-4	M-1	M-2	WCSL OVERLAY DISTRICT
Printing (Newspapers, etc.)								P	P		P	P	
Printing and Blueprinting (Duplicating Only)							P	P	P	P			
Printing Plants (Full Scale Printing Operations)											P	P	
Produce Markets								P	P				
Race Tracks									С		С	С	
Radio, Television and Stereo Sales and Service								P	P	P			
Recording Studios								P	P		P	P	
Recreation Facilities (Quasi-Public and Indoor)								P	P	P	P	P	
Recreation Facilities (Quasi-Public and Outdoor, Except as Otherwise Provided in this Table)									P		P	P	
Recreational Vehicles Sales and Service									P		P	P	
Rental and Leasing Services (Including Outside Storage)									P		P	P	
Rental and Leasing Services (No Outside Storage)								P	P	P	P	P	
Repair Shops (Including Automobile, Truck, and Tractor)									С		P	P	
Repair Shops (Non-Automobile, No Outside Storage Included)							P	P	P		P	P	
Research and Development Facilities and Laboratories (Involving Fire or Explosive Hazards, Radioactivity or Dangerous Gases)												С	
Research and Development Facilities and Laboratories (Not Involving Fire or Explosive Hazards, Radioactivity or Dangerous Gases)									P		P	P	
Restaurants (Including Drive-Ins)									P		P	P	
Restaurants (Not Including Drive-Ins)								P	P	P	P	P	
Roadside Stands	С												
Rooming Houses			С		P								
Rubber Products Manufacturing											P	P	
Sanitary Landfills											С	С	
Sawmills												P	
Schools, Art								P	P				

			ABLE C										
USE		(P = P	ermitte	u Use;	C = Co		nal Use ISTRIC						
	A-1	R-1	R-1S	R-2	R-3	R-4	B-1	B-2	B-3	B-4	M-1	M-2	WCSL OVERLAY DISTRICT
Schools, Aviation												P	
Schools, Business								P	P				
Schools, Colleges and Universities	I		P						P				
Schools, Driver Education								P	P		P	P	
Schools, Elementary	С	С	С	С	С	С							
Schools, Middle	С	С	С	С	С	С							
Schools, Secondary (High)	С	С	С	С	С	С							
Schools, Vocational								P	P		P	P	
Services, Commercial (Convenience Uses)							Р	P	P	P	P	P	
Sheet Metal Work, Manufacturing											P	P	
Shoe Repair Shops							P	P	P	P			
Shoe Stores								P	P	P			
Sign Manufacturing (With Outside Storage)											P	P	
Sign Painting (No Outside Storage Included)									P		P	P	
Slaughterhouses, Meat and Poultry Packing and Processing												С	
Snowmobile Sales and Service									P		P	P	
Social Rehabilitation Centers			С		С								
Specialty Shops (Except as Otherwise Provided in this Table)													
Specialty Shops, Antiques								P	P	P			
Specialty Shops, Art and Art Supplies								P	P	P			
Specialty Shops, Books and Cards								P	P	P			
Specialty Shops, China								P	P	P			
Specialty Shops, Dairy Products							P	P	P	P			
Specialty Shops, Delicatessen							P	P	P	P			
Specialty Shops, Drafting Supplies								P	P	P			
Specialty Shops, Gifts								P	P	P			
Specialty Shops, Glassware								P	P	P			
Specialty Shops, Hobby								P	P	P			
Specialty Shops, Jewelry								P	P	P			

			ABLE C					`					
USE		(P = P	ermitte	u Use;	C = Co		nal Use ISTRIC						
CSE	A-1	R-1	R-1S	R-2	R-3	R-4	B-1	B-2	B-3	B-4	M-1	M-2	WCSL OVERLAY DISTRICT
Specialty Shops, Leather								P	P	P			
Specialty Shops, Meat and Produce								P	P	P			
Specialty Shops, Metalware								P	P	P			
Specialty Shops, Music								P	P	P			
Specialty Shops, Record								P	P	P			
Specialty Shops, Sporting Goods								P	P	P			
Specialty Shops, Stationary and Cards								P	P	P			
Specialty Shops, Upholstery Shops and Upholsterers								P	P	P			
Stables	P												
Stereo, Radio and Television Sales and Service								P	P	P			
Storage, Inside (Involving Fire, Explosive, Hazards, Radioactivity or Dangerous Gases)											С	С	
Supermarkets								P	P	P			
Swimming Pools (Quasi- Public)		С	С	С	С	С							
Swimming Pools (Private)	С	С	С	С	С	С							
Tattoo Parlors									С		С		
Taxidermist								P	P				
Television, Radio and Stereo Sales and Service								P	P	P			
Television and Radio Stations and Towers (Over 50 Feet in Height)								P	P		Р	P	
Tennis Courts (Private)	С	С	С	С	С	С							
Tennis Courts (Quasi-Public)		С	С	С	С	С							
Theaters (Not Including Drive- Ins)								P	P	P			
Theaters, Drive-Ins									С		С	С	
Tire Recapping and Retreading											P	P	
Tire Sales and Service								P	P	P	P	P	
Tool and Die Shops											P	P	
Tourists Homes	P	P	P	P	P			P					

			ABLE C										
USE	T T	(r = r	ermitte	u Use;	<u>C = C</u>		ISTRIC						
	A-1	R-1	R-1S	R-2	R-3	R-4	B-1	B-2	B-3	B-4	M-1	M-2	WCSL OVERLAY DISTRICT
Tower, Data Communication								С	С	С	С	С	
Truck Repairs, Heavy Trucks, etc.											P	P	
Truck Sales, New and Used, and Associated Services									P		P	P	
Truck Terminals											P	P	
Used or Secondhand Stores								P	P	P			
Utility Companies, Main Installation								P	P		P	P	
Utility Companies, Substations	С	С	С	С	С	С	С	С	С	С	С	С	
Variety Stores								P	P	P			
Veterinary Clinics and Hospitals (No Outside Pens or Runs)									С		С	С	
Veterinary Clinics and Hospitals (With Outside Pens or Runs)											С	С	
Warehousing, Commercial									P		P	P	
Warehousing, Mini									P		P	P	
Welding Shops											P	P	
Wholesale (Food), Non-Retail											P	P	
Wireless Facility with Wireless Support Structure													 Р

Goshen Zoning Ordinance

APPENDIX F

TABLE OF PARKING REQUIREMENTS			
USE	PARKING REQUIREMENTS	LOCATION	
Air Cargo Services	One per two employees; plus one per 800 square feet of cargo storage area	On site	
Aircraft Dealers	One per two employees; plus one per 1,000 square feet of display/sales and storage area, indoor and outdoor	On site	
Aircraft Maintenance and Service	One per two employees; plus one per 1,000 square feet of service area	On site	
Aircraft Storage	One per two employees; plus one per aircraft at maximum storage capacity of the establishment	On site	
Airports	One per two employees; plus one per three seats in the waiting area; plus three for overnight parking; plus parking to meet the requirements as established in this table for other uses included in the establishment	On site	
Ambulance Services	One per two employees; plus one per vehicle operated by the establishment	On site	
Amusement Centers (Video Arcades, including Adult Arcades)	One per two employees; plus one per 400 square feet of gross floor area; plus one per two video or other machines	On site	
Animal Clinics and Hospitals	One per two employees; plus two per doctor; plus one per examining room	On site	
Apiaries (Bee Keeping)	One per two employees; plus one per 200 square feet of display/sales area	On site	
Appliance Dealers, Household Sales and Service, Retail	One per two employees; plus one per 400 square feet of display/sales area, provided there shall be a minimum of three parking spaces per establishment	On site or within 300 feet of the nearest entrance for use by the general public	
Armored Car Services	One per two employees; plus one per vehicle operated by the establishment	On site	
Art Dealers	One per two employees; plus one per 200 square feet of display/sales area, provided there shall be a minimum of three parking spaces per establishment	On site or within 300 feet of the nearest entrance for use by the general public	
Art Galleries	One per two employees; plus one per 200 square feet of display area, provided there shall be a minimum of three parking spaces per establishment; plus one per five seats in an auditorium or other assembly or meeting room	On site or within 300 feet of the nearest entrance for use by the general public	
Asphalt Product Manufacturing	One per two employees	On site	
and/or Batch Plants			
Auction Houses	One per two employees; plus one per 400 square feet	On site	
(Non-Agricultural and Agricultural)	of display/sales and auction area		
Auditoriums	One per two employees; plus one per five seats at maximum seating capacity	On site	
Automobile Body Shops	One per two employees; plus two per service bay, provided there shall be a minimum of five parking spaces per establishment	On site	
Automobile Dealers	One per two employees; plus one per 1,000 square feet of display/sales and storage area, indoor and outdoor	On site	

TABLE OF PARKING REQUIREMENTS			
USE	PARKING REQUIREMENTS	LOCATION	
Automobile Dismantling and Impoundment Yards	One per two employees; plus one per 400 square feet of display/sales area	On site	
Automobile Glass,	One per two employees; plus one per 400 square feet	On site	
Installation and Sales	of display/sales area; plus one per service bay, provided there shall be a minimum of five such parking spaces per establishment		
Automobile Parts and Supplies Sales	One per two employees; plus one per 200 square feet of display/sales area, provided there shall be a minimum of three such parking spaces per establishment	On site or within 300 feet of the nearest entrance for use by the general public	
Automobile Repairs	One per two employees; plus two per service bay, provided there shall be a minimum of five parking spaces per establishment	On site	
Automobile Washing and	One per two employees; plus five times the maximum	On site	
Waxing Facilities	washing and waxing capacity of the facility at any one time		
Bakeries, Non-Retail	One per two employees; plus one per vehicle operated by the establishment	On site where a vehicle is operated by the establishment; otherwise on site or within 300 feet of the nearest entrance for employees	
Barber Shops	One per two employees; plus two per operator's station	On site or within 300 feet of the nearest entrance for use by the general public	
Bars, Lounges, Taverns, Nightclubs (including Adult Cabarets)	One per two employees; plus one per three persons at maximum seating capacity	On site	
Beauty Shops	One per two employees; plus three per operator's station	On site or within 300 feet of the nearest entrance for use by the general public	
Beverage Distributors (Including Soft Drinks, Beer, Wine and Liquor)	One per two employees; plus one per 400 square feet of display/sales area, plus one per vehicle operated by the establishment	On site	
Bicycle Sales and Service	One per two employees; plus one per 1,000 square feet of display/sales and storage area, indoor and outdoor	On site	
Boarding Houses	Two per dwelling unit; plus one per boarder based on the maximum capacity of the boarding house	On site	
Boat Dealers, Sales and Service	One per two employees; plus one per 1,000 square feet of display/sales and storage area, indoor and outdoor	On site	
Boat Storage (Inside and Outside)	One per two employees; plus one per boat at maximum capacity of the facility	On site	
Bottling Companies	One per two employees; plus one per vehicle operated by the company	On site where a vehicle is operated by the establishment; otherwise on site or within 300 feet of the nearest entrance for use by the general public	
Broadcasting Studios	One per two employees; plus two per sound stage or broadcasting area; plus one per five seats at maximum visitor capacity	On site or within 300 feet of the nearest entrance for use by the general public	
Bus Garages and Terminals	One per two employees; plus one per vehicle using the terminal, based on the maximum vehicle parking and storage capacity of the terminal; plus two per service bay; plus one per five seats in the waiting area	On site	

TABLE OF PARKING REQUIREMENTS			
USE	PARKING REQUIREMENTS	LOCATION	
Campgrounds	One per two employees; plus parking to meet the requirements as established in this table for other uses included in the establishment	On site	
Catalogue Sales	One per two employees; plus one per 2,000 square feet of display/sales area	On site or within 300 feet of the nearest entrance for use by the general public	
Cemeteries	One per two employees; plus one per 400 square feet of office space	On site	
Chemical Manufacturing	One per two employees	On site	
and/or Processing			
Child Care Centers	One per two employees; plus one per ten children, as determined on the basis of the number of children for whom the establishment is licensed	On site	
Churches, Chapels, Temples, Synagogues and Auxiliary Uses	One per two employees; plus one per three seats in the main sanctuary area	On site	
Cleaning Plants, Dry Cleaning	One per two employees	On site	
and Laundries			
Cleaning Plants, Pick-up and Self-Service Laundries	Three per establishment; plus one per two employees; plus one per washing machine; plus one per self-service dry cleaning machine	On site	
Clubs and Lodges	One per two employees; plus one per five members;	On site or within 300 feet of the nearest	
(Not Including Gun Clubs)	plus parking to meet the requirements as established in this table for uses included in the establishment	entrance for use by members and guests	
Community Centers	One per two employees; plus parking to meet the requirements as established in this table for uses included in the establishment	On site	
Concrete Products and Bricks	One per two employees; plus one per 400 square feet	On site	
(Including Batch Plant and Outside Storage)	of display/sales area; plus one per vehicle operated by the establishment		
Confined Feeding Operations	One per two employees	On site	
Construction Equipment, Heavy Duty, Sales and Service	One per two employees; plus one per 800 square feet of inside display/sales area	On site	
Contractors' Materials and Supplies	One per two employees; plus one per vehicle operated	On site	
(Inside and Outside Storage)	by the establishment; plus one per 800 square feet of display/sales area		
Convents and Monasteries	One per two employees; plus one per resident, except for those residents who, by official policy of the institution, do not customarily operate vehicles	On site	
Culture Centers	One per two employees; plus parking to meet the requirements as established in this table for uses included in the establishment	On site	
Dairy Products and Processing	One per two employees; plus one per vehicle operated by the establishment	On site	
Department Stores	One per two employees; plus one per 400 square feet of display/sales area	On site or within 300 feet of the nearest entrance for use by the general public	

TABLE OF PARKING REQUIREMENTS			
USE	PARKING REQUIREMENTS	LOCATION	
Distributors, Wholesale	One per two employees; plus one per 400 square feet of display/sales area; plus one per vehicle operated by the establishment	On site	
Drive-In Establishments	One per two employees; plus one per five persons at maximum seating capacity; plus five times the drive-in service capacity	On site	
Drug Stores and Pharmacies	One per two employees; plus one per 200 square feet of display/sales area, provided there shall be a minimum of three such parking spaces per establishment	On site or within 300 feet of the nearest entrance for use by the general public	
Dry Goods Stores	One per two employees; plus one per 400 square feet of display/sales area	On site or within 300 feet of the nearest entrance for use by the general public	
Dwelling Units, Multi-Family	One per efficiency multi-family dwelling unit, one and one-half per one or two bedroom multi-family dwelling unit, two per three or more bedroom multi-family dwelling unit	On site	
Dwelling Units, Single-Family	Two per single-family dwelling unit	On site	
Electrical and Plumbing Sales, Retail (No Outside Storage)	One per two employees; plus one per 200 square feet of display/sales area	On site or within 300 feet of the nearest entrance for use by the general public	
Electrical and Plumbing Sales, Wholesale (Including Outside Storage)	One per two employees; plus one per 400 square feet of display/sales area	On site	
Entertainment Facilities (Adult)	One per two employees; plus one per three persons at maximum seating capacity	On site	
Extraction and Related Industries	One per two employees; plus one per 1,000 square feet of display/sales and storage area, indoor and outdoor; plus one per vehicle operated by the establishment	On site	
Factories	One per two employees	On site	
Family Care Centers	One per two employees; plus one for every two families	On site	
Family Care Homes	Two per dwelling unit	On site	
Farm Implement Sales and Service (Including Outside Storage)	One per two employees; plus one per 400 square feet of inside display/sales and storage area; plus one per 1,000 square feet of outside storage and/or display area	On site	
Farming, General	One per two employees	On site	
Feed, Fertilizer and/or Seed Sales, Retail and Wholesale	One per two employees; plus one per 400 square feet of display/sales area	On site	
Fertilizer Manufacturing	One per two employees	On site	
Fire Stations	One per two employees	On site	
Fireworks, Sale of	One per two employees; plus one per 400 square feet of display/sales area	On site	
Floor Covering and Draperies	One per two employees; plus one per 400 square feet of display/sales area; plus one per 800 square feet of inside storage area	On site or within 300 feet of the nearest entrance for use by the general public	
Food Processing and Packaging	One per two employees	On site	
Food Stores, Retail	One per two employees; plus one per 200 square feet of display/sales area, provided there shall be a minimum of three such parking spaces per establishment	On site	
Foundries	One per two employees	On site	

TABLE OF PARKING REQUIREMENTS			
USE	PARKING REQUIREMENTS	LOCATION	
Freight Terminals	One per two employees; plus one per vehicle using the terminal, based on the maximum capacity of the terminal	On site	
Funeral Homes	One per two employees; plus one per funeral vehicle; plus one per 50 square feet of parlor area	On site	
Furniture Refinishing and Stripping	One per two employees; plus one per 200 square feet of display/sales area	On site or within 300 feet of the nearest entrance for use by the general public	
Furniture Stores	One per two employees; plus one per 400 square feet of display/sales area, provided there shall be a minimum of three such parking spaces per establishment	On site or within 300 feet of the nearest entrance for use by the general public	
Furrieries, Fur Shops and Storage	One per two employees; plus one per 200 square feet of display/sales area	On site or within 300 feet of the nearest entrance for use by the general public	
Garden and Lawn Supply Stores	One per two employees; plus one per vehicle operated by the establishment; plus one per 800 square feet of display/sales area	On site	
Gas - Liquefied Petroleum, Bottled, and Bulk Storage and Manufacturing	One per two employees; plus one per vehicle operated by the establishment; plus one per 400 square feet of display/sales area	On site	
Gasoline Service Stations	One per two employees; plus one per vehicle operated by the establishment; plus two per service bay, provided there shall be a minimum of five such parking spaces provided per establishment	On site	
Glass Distributors, Wholesale	One per two employees; plus one per 400 square feet of display/sales area; plus one per vehicle operated by the establishment	On site	
Glass Sales, Retail	One per two employees; plus one per 400 square feet of display/sales area	On site or within 300 feet of the nearest entrance for use by the general public	
Golf Courses (Quasi-Public and Public)	One per two employees; plus three per hole	On site	
Grain Elevators	One per two employees; plus one per 400 square feet of display/sales area; plus one per vehicle operated by the establishment	On site	
Greenhouses, Commercial	One per two employees; plus one per 400 square feet of display/sales area; plus one per 800 square feet of planting area	On site	
Greenhouses, Private	As required by the dwelling unit or other attached use	On site	
Grocery Stores, Retail	One per two employees; plus one per 200 square feet of display/sales area, provided there shall be a minimum of three such parking spaces per establishment	On site	
Group Care Homes	One and one-half per dwelling unit; plus one per doctor, counselor or other professional visiting the establishment on a regular basis	On site	
Group Housing Quarters (Dormitories, etc.)	Two per dwelling unit; plus one per resident, based on the maximum occupancy of the establishment	On site	
Gun Clubs	One per two employees; plus one per five members	On site	
Gun Sales	One per two employees; plus one per 200 square feet of display/sales area	On site or within 300 feet of the nearest entrance for use by the general public	
Gunsmith Shops (Repair Only)	One per two employees; plus one per service area	On site or within 300 feet of the nearest entrance for use by the general public	

TABLE OF PARKING REQUIREMENTS			
USE	PARKING REQUIREMENTS	LOCATION	
Hardware Stores	One per two employees; plus one per 200 square feet of display/sales area, provided there shall be a minimum of three such parking spaces per establishment	On site or within 300 feet of the nearest entrance for use by the general public	
Heating and Air Conditioning Sales and Service	One per two employees; plus one per 200 square feet of display/sales area; plus one per 800 square feet of inside/outside storage areas, provided there shall be a minimum of three such parking spaces per establishment	On site or within 300 feet of the nearest entrance for use by the general public	
Heliports	One per two employees; plus three per helicopter pad	On site	
Home Occupations	Not Applicable	Not Applicable	
Hospitals, Institutions and Sanitariums	One per two employees (other than staff doctors); plus one per staff doctor, as determined by the maximum number of staff doctors on duty at one time; plus one per six beds; plus parking to meet the requirements as established in this table for the uses included in the establishment	On site	
Hotels/Motels, including Adult Motels	One per two employees; plus one per vehicle operated by the establishment; plus one per guest room; plus parking to meet the requirements as set forth in this table for the uses included in the establishment	On site	
Hotels, Apartment	One per two employees; plus two per apartment	On site	
Ice Manufacturing Plants	One per two employees; plus one per vehicle operated by the establishment	On site	
Interior Decorating Stores	One per two employees; plus one per 400 square feet of display/sales area	On site or within 300 feet of the nearest entrance for use by the general public	
Junkyards	One per two employees; plus one per 400 square feet of display/sales area	On site	
Kennels (With or Without Outside Runs or Pens)	One per two employees; plus one per 800 square feet of floor area used as a waiting room; plus one per five boarding animals, based on the maximum number of boarders that can be handled by the establishment at any one time	On site	
Land Reclamation Projects	One per two employees	On site	
Landscaping Companies, Non-Retail Sales	One per two employees	On site	
Landscaping Companies, Retail Sales	One per two employees; plus one per vehicle operated by the establishment; plus one per 1,000 square feet of display/sales and planting area	On site	
Laundries, Commercial Plant	One per two employees; plus one per vehicle operated by the establishment	On site	
Laundries, Pick-Up and Self-Service Coin-Operated	Three per establishment; plus one per two employees; plus one per washing machine or self-service dry cleaning machine	On site	
Lawn and Garden Supplies	One per two employees; plus one per vehicle operated by the establishment; plus one per 800 square feet of display/sales area	On site	
Lawn Mower Sales and Service (Including Small Garden Tractors)	One per two employees; plus one per 400 square feet of inside display/sales area; plus one per 800 square feet of outside storage area	On site	
Libraries, Branches and Main Libraries	One per two employees; plus one per 800 square feet of floor area for use by the general public; plus one per five seats in an auditorium or other assembly room	On site	

TABLE OF PARKING REQUIREMENTS			
USE	PARKING REQUIREMENTS	LOCATION	
Liquor Stores (Package), Retail	One per two employees; plus one per 200 square feet of display/sales area	On site or within 300 feet of the nearest entrance for use by the general public	
Locksmith Shops	One per two employees; plus one per 200 square feet of display/sales area	On site or within 300 feet of the nearest entrance for use by the general public	
Lodging Houses	Two per dwelling unit; plus one per lodger, based on the maximum capacity of the lodging house	On site	
Lumber Yards	One per two employees; plus one per 1,000 square feet of display/sales and storage area, indoor and outdoor	On site	
Machine Shops	One per two employees	On site	
Manufacturing	One and a half (1.5) per two employees	On site	
Marinas	One per two employees; plus one per boat slip; plus three per boat launch; plus parking to meet the requirements as established in this table for other uses included at the marina	On site	
Massage Establishments	One per two employees; plus one per 200 square feet of the establishment, provided there shall be a minimum of five parking spaces per establishment	On site	
Meat and Poultry Packing and Processing	One per two employees	On site	
Metal Stamping Plants	One per two employees	On site	
Millwork Plants (Wood)	One per two employees	On site	
Mining	One per two employees	On site	
Mobile Home Parks	One per two employees at an on-site office; plus two per dwelling unit	On site	
Mobile Home Subdivisions	Two per dwelling unit	On site	
Mobile Home, Manufactured Home and Recreational Vehicle Sales and Service	One per two employees; plus one per 1,000 square feet of display/sales and storage area, indoor and outdoor	On site	
Mobile/Modular Homes and Recreational Vehicle Manufacturing	One per two employees	On site	
Monument Sales Including Outside Display and Storage)	One per two employees; plus one per 400 square feet of inside display/sales area; plus one per 800 square feet of outside display and storage area	On site	
Mortuaries	One per two employees; plus one per funeral vehicle; plus one per 50 square feet of parlor area	On site	
Motorcycle & Moped Sales and Service	One per two employees; plus one per 1,000 square feet of display/sales and inside/outside storage area	On site or within 300 feet of the nearest entrance for use by the general public	
Non-permanent Food Vendor	One per two employees, plus three spaces	On site	
Nursing Homes	One and one-half per dwelling unit; plus one per doctor, counselor or other professional visiting the establishment on a regular basis	On site	
Nurseries, Non-Retail Sales	One per two employees	On site	
Offices	One per two employees; plus one per 400 square feet of office space	On site or within 300 feet of the nearest entrance for use by the general public	
Package Liquor Stores, Retail	One per two employees; plus one per 200 square feet of display/sales area	On site or within 300 feet of the nearest entrance for use by the general public	

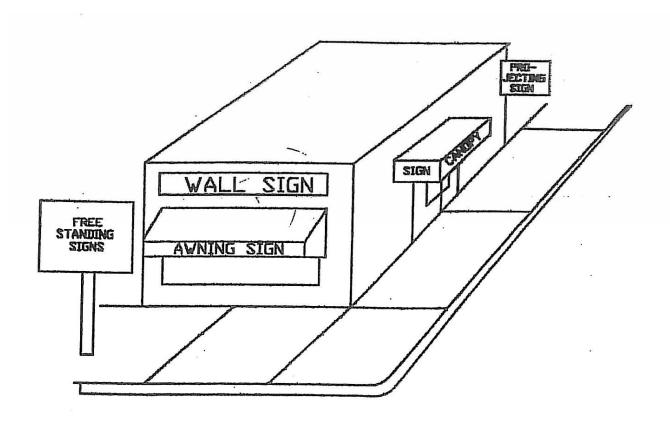
TABLE OF PARKING REQUIREMENTS			
USE	PARKING REQUIREMENTS	LOCATION	
Paint Stores	One per two employees; plus one per 200 square feet of display/sales area, provided there shall be a minimum of three such parking spaces per establishment	On site or within 300 feet of the nearest entrance for use by the general public	
Paper Products Manufacturing	One per two employees	On site	
Parks, Playgrounds and Tot Lots	One per two employees; plus parking to meet the requirements as established in this table for uses included at the establishment	On site	
Pawnshops and Secondhand Stores	One per two employees; plus one per 200 square feet of display/sales area	On site or within 300 feet of the nearest entrance for use by the general public	
Pet Shops and Animal Grooming (Without Pet Boarding)	One per two employees; plus one per 200 square feet of display/sales area	On site or within 300 feet of the nearest entrance for use by the general public	
Photo Pick-Up Stations	One per two employees; plus one per 200 square feet of office area	On site or within 300 feet of the nearest entrance for use by the general public	
Photographic Studios	One per two employees; plus one per 200 square feet of display/sales area; plus one per photo studio	On site or within 300 feet of the nearest entrance for use by the general public	
Planned Developments	One per two employees; plus parking to meet the requirements as established in this table for uses included in the development	On site	
Plastic Molding and Fabrication Plants	One per two employees	On site	
Plumbing and Electrical Sales, Retail (No Outside Storage)	One per two employees; plus one per 200 square feet of display/sales area	On site or within 300 feet of the nearest entrance for use by the general public	
Plumbing and Electrical Sales, Wholesale (Including Outside Storage)	One per two employees; plus one per 400 square feet of display/sales area	On site	
Police Stations	One per two employees; plus a minimum of five visitor parking spaces	On site	
Poultry Dressing, Packing and Processing	One per two employees	On site	
Printing (Newspapers, etc.)	One per two employees; plus one per 200 square feet of display/sales area; plus one per vehicle operated by the establishment	On site or within 300 feet of the nearest entrance for use by the general public	
Printing and Blueprinting (Duplicating Only)	One per two employees; plus one per 400 square feet of office space	On site or within 300 feet of the nearest entrance for use by the general public	
Printing Plant	One per two employees; plus one per 400 square feet	On site or within 300 feet of the nearest	
(Full Scale Printing Operations)	of office space.	entrance for use by the general public	
Produce Markets	One per two employees; plus one per 200 square feet of display/sales area	On site	
Race Tracks	One per two employees; plus one per five seats at maximum seating capacity	On site	
Radio, Television and Stereo Sales and Service	One per two employees; plus one per 200 square feet of display/sales area	On site or within 300 feet of the nearest entrance for use by the general public	
Recording Studios	One per two employees; plus two per sound stage or broadcasting area; plus one per five seats at maximum visitor capacity	On site or within 300 feet of the nearest entrance for use by the general public	

TABLE OF PARKING REQUIREMENTS			
USE	PARKING REQUIREMENTS	LOCATION	
Recreation Facilities (Quasi-Public and Public; Indoor and Outdoor)	One per two employees; plus parking to meet the requirements as established in this table for the uses included in the facility:	On site	
	Archery, three per lane Baseball diamonds, 10 per diamond Basketball courts, 10 per court Bowling alleys, five per lane		
	Driving ranges, one per tee Golf courses, three per hole Gymnasiums and other exercise and health facilities, one per 200 square feet of exercise, sauna or other		
	such areas Miniature golf, three per hole Swimming pools, one per 200 square feet of pool surface, including locker rooms and pool deck area		
Recreational Vehicles Sales and Service	Tennis and other ball courts, two per court One per two employees; plus one per 1,000 square feet of display/sales and storage area, indoor and outdoor	On site	
Rental and Leasing Services (With and Without Outside Storage)	One per two employees; plus one per vehicle operated by the establishment; plus one per 400 square feet of display area and rental or leasing office area	On site or where a vehicle is operated by the establishment; otherwise on site or within 300 feet of the nearest entrance for use by the general public	
Repair Shops (Including Automobile, Truck,and Tractor)	One per two employees; plus two per service bay, provided there shall be a minimum of five such parking spaces per establishment	On site	
Repair Shops (Non-Automobile, No Outside Storage Included)	One per two employees; plus one per 200 square feet of floor area, provided there shall be a minimum of three such parking spaces per establishment	On site or within 300 feet of the nearest entrance for use by the general public	
Research and Development Facilities and Laboratories (Involving and Not Involving Fire or Explosive Hazards, Radioactivity or Dangerous Gases)	One per two employees; plus one per 400 square feet of office area	On site or within 300 feet of the nearest entrance for use by the general public	
Restaurants (Including Drive-Ins)	One per two employees; plus one per five persons at maximum seating capacity; plus five times the drive-in service capacity	On site	
Restaurants (Not Including Drive-Ins)	One per two employees; plus one per five persons at maximum seating capacity	On site	
Roadside Stands	Five parking spaces, minimum	On site	
Rooming Houses	Two per dwelling unit; plus one per roomer, based on the maximum capacity of the rooming house	On site	
Rubber Products Manufacturing	One per two employees	On site	
Sanitary Landfills	One per two employees	On site	
Sawmills	One per two employees	On site	
Schools, Art, Business and Vocational	One per two employees; plus 15 per classroom; plus one per 400 square feet of office area	On site or within 300 feet of the nearest entrance for use by the general public	
Schools, Aviation and Driver Education	One per two employees; plus one per airplane or automobile operated by the establishment; plus one per 400 square feet of office area	On site	

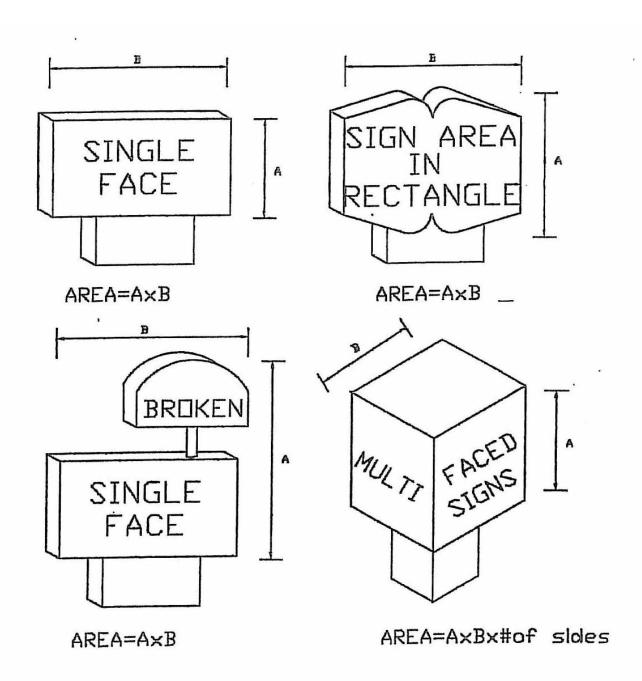
USE	PARKING REQUIREMENTS	LOCATION
chools, Colleges and Universities	One per two employees; plus recreational uses must meet the requirements shown for said uses in this table; plus one per vehicle operated by the college or university; plus one per 400 square feet of office space; plus one per two dormitory rooms	On site
chools, Elementary and Middle Schools	One per two employees; plus three per classroom	On site
chools, High Schools	One per two employees; plus seven per classroom	On site
ervice, Commercial (Convenience Uses)	One per two employees; plus a minimum of three such parking spaces per use	On site
heet Metal Work, Manufacturing	One per two employees	On site
hoe Repair Shops	One per two employees; plus one per 200 square feet of display/sales area, provided there shall be a minimum of three such parking spaces per establishment	On site or within 300 feet of the nearest entrance for use by the general public
thoe Stores	One per two employees; plus one per 200 square feet of display/sales area	On site or within 300 feet of the nearest entrance for use by the general public
Fign Manufacturing With Outside Storage)	One per two employees	On site
lign Painting No Outside Storage Included)	One per two employees	On site
Claughterhouses, Meat and Poultry Packing and Processing	One per two employees	On site
nowmobile Sales and Service	One per two employees; plus one per 1,000 square feet of display/sales and storage area, indoor and outdoor	On site or within 300 feet of the nearest entrance for use by the general public
ocial Rehabilitation Centers	Two per dwelling unit; plus one per doctor, counselor or other professional visiting the facility on a regular basis	On site
pecialty Shops, including Adult bookstores, Adult Novelty and/or Adult ideo Stores	One per two employees; plus one per 200 square feet of display/sales area, provided there shall be a minimum of three such parking spaces per establishment	On site or within 300 feet of the nearest entrance for use by the general public
tables	One per two employees; plus one per two horses	On site
tereo, Radio and Television ales and Service	One per two employees; plus one per 200 square feet of display/sales area	On site or within 300 feet of the nearest entrance for use by the general public
torage, (Inside and Outside; Involving Fire, Explosive, Hazards, Radioactivity or Dangerous Gases)	One per two employees; plus one per 1,000 square feet of storage area; plus one per 400 square feet of office area	On site
upermarkets	One per two employees; plus one per 200 square feet of display/sales area, provided there shall be a minimum of three such parking spaces per establishment	On site
wimming Pools (Quasi-Public)	One per two employees; plus one per 200 square feet of pool surface, including locker rooms and pool deck area	On site
attoo Parlors	One per two employees; plus 3 per each tattooing station	On site
`axidermist	One per two employees; plus one per 200 square feet of display/sales area, provided there shall be a minimum of three such spaces per establishment	On site or within 300 feet of the nearest entrance for use by the general public
elevision and Radio Stations	One per two employees; plus two per sound stage or broadcasting area; plus one per five seats a maximum seating capacity	On site or within 300 feet of the nearest entrance for use by the general public

TABLE OF PARKING REQUIREMENTS			
USE	PARKING REQUIREMENTS	LOCATION	
Television, Radio and Stereo Sales and Service	One per two employees; plus one per 200 square feet of display/sales area	On site or within 300 feet of the nearest entrance for use by the general public	
Theaters (Including Adult Motion Picture, But Not Including Drive-Ins)	One per two employees; plus one per five seats at maximum seating capacity	On site or within 300 feet of the nearest entrance for use by the general public	
Tire Recapping and Retreading	One per two employees; plus one per 200 square feet of display/sales area; plus two per service bay, provided there shall be a minimum of five such spaces per establishment	On site	
Tire Sales and Service	One per two employees; plus one per 200 square feet of display/sales area; plus two per service bay, provided there shall be a minimum of five such spaces per establishment	On site	
Tool and Die Shops	One per two employees	On site	
Tourists Homes	Two per dwelling unit; plus one per available room at the maximum capacity of the establishment	On site	
Truck Repair, Heavy Trucks, etc.	One per two employees; plus one per vehicle operated by the establishment; plus two per service bay, provided there shall be a minimum of five such parking spaces per establishment	On site	
Truck Sales, New and Used, and Associated Services	One per two employees; plus one per 1,000 square feet of display/sales and storage area, indoor and outdoor; plus two per service bay; plus one per vehicle operated by the establishment	On site	
Truck Terminals	One per two employees; plus one per 400 square feet of office area; plus one per vehicle operated by the establishment	On site	
Used or Secondhand Stores	One per two employees; plus one per 200 square feet of display/sales area	On site or within 300 feet of the nearest entrance for use by the general public	
Utility Companies, Main Installations	One per two employees; plus one per 400 square feet of office area	On site or within 300 feet of the nearest entrance for use by the general public	
Utility Companies, Substations	Two parking spaces, minimum	On site	
Variety Stores	One per two employees; plus one per 400 square feet of display/sales area	On site or within 300 feet of the nearest entrance for use by the general public	
Veterinary Clinics and Hospitals (With or Without Outside Pens or Runs)	One per two employees; plus two per doctor; plus one per examining room	On site	
Warehousing, Commercial and Mini	One per two employees	On site	
Welding Shops	One per two employees	On site	
Wholesale (Food), Non-Retail	One per two employees; plus one per 400 square feet of display/sales area; plus one per vehicle operated by the establishment	On site	

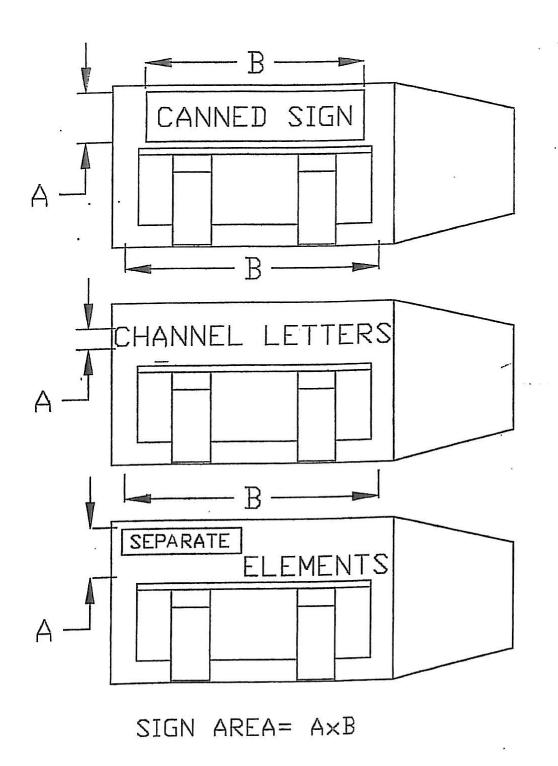
Appendix G Illustration 1 - Sign Types



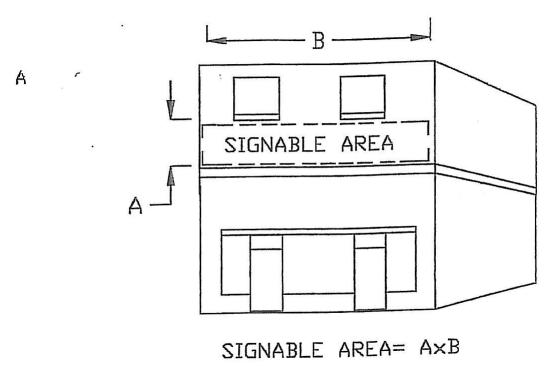
Appendix G Illustration 2 - Sign Area



Appendix G Illustration 3 - Sign Area - Wall

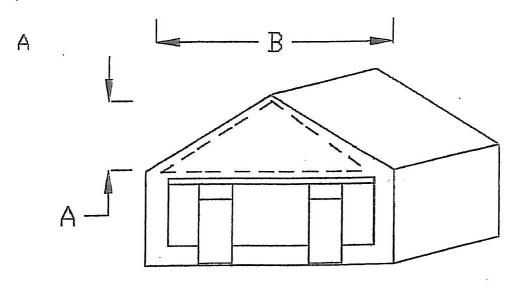


Appendix G Illustration 4 - Signable Wall Area



SIGN AREA SO% of A×B

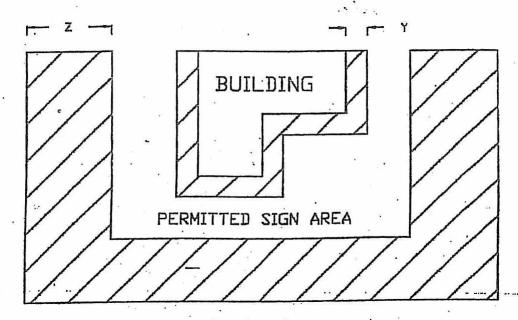
Appendix G Illustration 5 - Signable Wall Area



SIGNABLE AREA= 1/2 AxB



Appendix H Location of Freestanding Signs



PUBLIC RIGHT OF WAY

- 1. Sign not permitted in this area
- 2. X = Distance from public right-of-way
- 3. Y = Distance from building
- 4. Z = Distance from Interior property lines

Appendix I Description of Historic Commercial District

Beginning at a point at the intersection of south right of way of the Penn Central Railroad and the east right of way line of New Street; thence south and east along the south right of way of the Penn Central Railroad to its intersection with the west right of way line of North 6th Street, if extended; thence south along the west right of way line of 6th Street to its intersection with the north right of way line of Monroe Street; thence west along the north right of way line of Monroe Street to its intersection with the east bank of the Hydraulic Canal; then northerly along the east bank of the Canal to the east right of way line of the first north/south public alley immediately west of Second Street, if extended; thence north along the east side right of way line of public alley to its intersection with the north right of way line of Pike Street and the east right of way line of New Street; thence continuing north along the east right of way line of New Street to the point of beginning.



Appendix J

1. Tower Site - 807 W. Plymouth, with a tower height not to exceed 200 feet, and more particularly described as:

A part of the northwest quarter of Section 16, Township 36 north, Range 6 east, of the 2nd principal meridian, Elkhart Township, City of Goshen, Elkhart County, Indiana and being a portion of the parcel of land conveyed to Harlan E. Lantz d/b/a Chic Interior Decorators described and recorded in the Elkhart County Recorders Office in Deed Record Volume 338, Page 275 and being more particularly described as follows:

Commencing at a p.k. nail marking the southwest corner of the northwest quarter of said Section 16; thence north 90 degrees 00 minutes 00 seconds east (assumed bearing) along the centerline of State Road #119, a distance of 657.03 feet to the southeast corner of a parcel of land conveyed to Edward K. And Dorothy P. Maust as described and recorded in the office of the Recorder of Elkhart County in Deed Record Volume 415, page 408; thence north 00 degrees 44 minutes 42 seconds west parallel with the west line of the northwest quarter of said Section 16 and along the east line of said Maust parcel, a distance of 241.34 feet to a 3/4 inch rebar marking the point of beginning of this lease area parcel; thence clockwise along the following four courses and distances:

- a) Thence north 00 degrees 44 minutes 42 seconds west along the east line of said Maust parcel, a distance of 110.00 feet to a 3/4 inch rebar;
- b) Thence north 89 degrees, 15 minutes, 18 seconds east, a distance of 90.00 feet to a 3/4 inch rebar;;
- c) Thence south 00 degrees, 44 minutes, 42 seconds east, a distance of 110.00 feet to a 3/4 inch rebar;
- d) Thence south 89 degrees, 15 minutes, 18 seconds west, a distance of 90.00 feet to the point of beginning of this description containing 9,900 square feet or 0.2273 of an acre, more or less, being subject to all easements and restrictions of record as surveyed under the supervision of Gregory C. Shock, R.L.S. S0484 for Spring Cellular Company on August 17, 1994.
- 2. Tower Site 1918 Eisenhower Drive North, with a tower height not to exceed 180 feet, and more particularly described as:

A part of the Northwest Quarter of the Southwest Quarter of Section 23, Township 36 North, Range 6 East, Elkhart Township, Elkhart County, Indiana, being more particularly described as follows:

Commencing at a rebar marking the northeast corner of the Northwest Quarter of said Southwest Quarter; thence on an assumed bearing of south 00 degrees, 18 minutes, 23 seconds west along the east line of the Northwest Quarter of said Southwest Quarter and the centerline of County Road 27, a distance of 863.27 feet to the northeast corner of 5.00 acre parcel of land; thence south 89 degrees, 55 minutes, 28 seconds west along the north line of said 5.00 acre parcel, also being parallel with and 459.58 feet north of the south line of the Northwest Quarter of the Southwest Quarter, a distance of 334.92 feet to the point of beginning of this description; thence continuing south 89 degrees, 55 minutes, 28 seconds west along the north line of said 5.00 acre tract and parallel with and 459.58 feet north of the south line of the Northwest Quarter of the Southwest Quarter, a distance 138.99 feet; thence north 00 degrees, 18 minutes, 23 seconds east parallel with the east line of the Northwest Quarter of said Southwest Quarter, a distance of 188.58 feet to a point on the south line of Eisenhower Drive (60' right-of-way) said point being on a 507.00 foot radius curve concave to the northeast; thence in an easterly direction along the south line of said Eisenhower Drive, a curve to the left an arc distance of 130.48 feet (chord bearing south 88 degrees, 52 minutes, 14 seconds east chord distance of 130.13 feet) to the point of tangency of said curve; thence north 89 degrees, 45 minutes, 23 seconds east along the south line of said Eisenhower Drive, a distance of 9.78 feet; thence south 00 degrees, 18 minutes, 23 seconds west, a distance of 172.29 feet to the point of beginning of this description. Containing 0.566 of an acre.

3. Tower Site - 416 N. Main Street, with a tower height not to exceed 180 feet, and more particularly described as:

A part of the Northeast Quarter of Section 9, Township 36 North, Range 6 East, Elkhart County, Indiana, described as follows:

Commencing at the northwest corner of Lot 20 in Oliver Crane's North Addition to Goshen, the plat of which is recorded in Plat Book 1, page 39; thence north 1 degree, 01 minute, 57 seconds west 101.00 feet; thence north 69 degrees 49 minutes 23 seconds west 53.23 feet to a point in the centerline of North Main Street; thence north 1 degree, 01 minute, 57 seconds west 385.45 feet along the centerline of said North Main Street to the south line of the Penn Central Railroad; thence south 69 degrees 45 minutes, 38 seconds east 106.38 feet along said south line to the point of beginning of this description: thence continuing south 69 degrees 45 minutes 38 seconds east 60.00 feet along said south line; thence south 0 degrees, 00 minutes, 00 seconds west 40.00 feet; thence north 69 degrees 45 minutes, 38 seconds west 60.00 feet; thence north 0 degrees, 00 minutes, 00 seconds east 40.00 feet to the point of beginning and containing 2,252 square feet, more or less. Subject to all rights-of-way, easements, and restrictions of record.

And

All that part of the Northeast Quarter of Section 9, Town 36 North, Range 6 East, Elkhart County, Indiana, described as follows: Commencing at the northwest corner of Lot 20 in Oliver Crane's North Addition to Goshen, the plat of which is said to be recorded in Plat Book 1, page 39; thence North 1 degrees 01 minutes 57 seconds West 101.00 feet; thence North 69 degrees 49 minutes 23 seconds West 53.23 feet to a point in the centerline of North Main Street; thence North 1 degrees 01 minutes 57 seconds West 385.45 feet along the centerline of said North Main Street to the south line of the Penn Central Railroad; thence South 69 degrees 45 minutes 38 seconds East 106.38 feet along said south line, passing through a found iron on said line at 106.1 feet; thence South 00°00'00" East 2.92 feet to the point of beginning of this description; thence continuing South 00°00'00" East 11.67 feet; thence North 69°45'38" West 22.85 feet; thence North 20°14'22" East 10.95 feet; thence South 69°45'38" East 18.82 feet to the place of beginning. Contains 228 square feet, more or less. Subject to all rights-of-way, easements, and restrictions of record.

4. Tower Site – 1909 Eisenhower Drive North, with a tower height not to exceed 187 feet, and more particularly described as:

A part of the Southwest Quarter (SW 1/4) of Section Twenty-Three (23), Township Thirty-Six (36) North, Range Six (6) East, City of Goshen, Elkhart Township, Elkhart County, Indiana, more particularly described as follows:

Commencing at a mag nail at the northeast corner of the west 1/2 of the southwest 1/4 of said Section 23; thence south 00 degrees 18 minutes 23 seconds west (assumed bearing) along the east line of the west 1/2 of said southwest 1/4 and the centerline of County Road 27, a distance of 462.99 feet to a mag nail; thence north 89 degrees 41 minutes 37 seconds west along the south line of land owned by Gene D. & Judy A. Riegsecker (Instrument # 92 019876), a distance of 516.30 feet to a rebar with a cap marked Brads-Ko 0041 in the westerly extension of the south line of said Riegsecker land and being the beginning of this description; thence

- 1) South 00 degrees 24 minutes 00 seconds west, a distance of 138.00 feet to a rebar with cap marked Brads-Ko 0041 in the north right-of-way line of Eisenhower Drive North (60 feet wide); thence
- 2) North 68 degrees 14 minutes 37 seconds west along said right-of-way, a distance of 76.23 feet to a rebar with cap marked Brads-Ko 0041 at the southeast corner of Lot 1 in Buckeye Subdivision (Plat Book 27, Page 68); thence
- 3) North 00 degrees 24 minutes 00 seconds east along the east line of said Lot 1, a distance of 110.13 feet

- to a rebar with cap marked Brads-Ko 0041 in the westerly extension of the south line of said Riegsecker land; thence
- 4) South 89 degrees 41 minutes 37 seconds east along said westerly extension, a distance of 71.00 feet to the beginning.

Containing 8,809 square feet (0.20 acre), more or less. Subject to easements and restrictions of record.

5. Tower Site – 2703 E. College Avenue, with a tower height not to exceed 160 feet, and more particularly described as:

Tract 1:

A part of the Southeast Quarter (SE ¼) of Section Fourteen (14), Township Thirty-Six (36) North, Range Six (6) East, situated in Elkhart Township, Elkhart County, State of Indiana, more particularly described as follows:

Beginning at a railroad spike marking the southeast corner of the Southeast Quarter (SE 1/4) of said Section Fourteen (14); thence south eighty-nine (89) degrees forty-three (43) minutes west along the south line of the Southeast Quarter (SE 1/4) of said Section Fourteen (14) a distance of nine hundred seventy-two and forty-four hundredths (972.44) feet to a masonry nail on the centerline of Horn Ditch; thence north sixteen (16) degrees forty-four (44) minutes west along the centerline of said Horn Ditch a distance of nine hundred thirteen and fourteen hundredths (913.14) feet to a point; thence north thirty-three (33) degrees nine (09) minutes west along the centerline of said Horn Ditch a distance of one hundred (100) feet to a point; thence north forty-three (43) degrees thirty-two (32) minutes west along the centerline of said Horn Ditch a distance of six hundred (600) feet to a point; thence north forty-one (41) degrees eighteen (18) minutes west along the centerline of said Horn Ditch a distance of two hundred (200) feet to a point; thence north thirty-nine (39) degrees fifty-eight (58) minutes west along the centerline of said Horn Ditch a distance of six hundred fifty-one and nine tenths (651.9) feet to a point; then north forty-five (45) degrees forty-three (43) minutes west along the centerline of said Horn Ditch a distance of one hundred twenty-two and ninety-three hundredths (122.93) feet to a point; thence north thirty-four (34) degrees three (03) minutes east a distance of fifteen and sixty-two hundredths (15.62) feet (Desc. thirteen and sixty-two hundredths (13.62) feet) to an iron stake on the southerly right-of-way line of Conrail Railroad (formerly New York Central Railroad), said iron stake being fifty-six (56) feet southwesterly (measured at right angles) from the centerline of the westbound track; thence south fifty-five (55) degrees fortyeight (48) minutes thirty (30) seconds east (Desc. bearing: south fifty-five (55) degrees fifty-seven (57) minutes east) along the southerly right-of-way line of said railroad a distance of two thousand eight hundred twenty-two and seven tenths (2822.7) feet to a point on the east line of the Southeast Quarter (SE 1/4) of said Section Fourteen (14); thence south zero (00) degrees eight (08) minutes thirty (30) seconds west (Desc. bearing: due south) along the east line of the Southeast Quarter (SE 1/4) of said Section Fourteen (14) a distance of five hundred fifty-one and twenty-four hundredths (551.24) feet to the place of beginning of this description.

Tract II:

Part of the Southwest Quarter (SW ¼) of Section Thirteen (13), Township Thirty-Six (36) North, Range Six (6) East, situated in Elkhart Township, Elkhart County, State of Indiana, more particularly described as follows:

Beginning at a railroad spike marking the southwest corner of the Southwest Quarter (SW ¼) of the said Section Thirteen (13); thence north zero (00) degrees eight (08) minutes thirty (30) seconds east along the west line of the Southwest Quarter (SW ¼) of the said Section Thirteen (13) a distance of five hundred fifty-one and twenty-four hundredths (551.24) feet to a point on the southerly right-of-way line of Conrail Railroad, said point being fifty-six (56) feet southwesterly (measured at right angles) from the centerline of the westbound tract; thence south fifty-five (55) degrees forty-eight (48) minutes thirty (30) seconds east along the southerly right-of-way of said railroad a distance of nine hundred ninety-two and fourteen hundredths (992.14) feet to a railroad spike on the south line of the Southwest Quarter (SW ¼) of said Section Thirteen (13); thence north eighty-nine (89)

degrees thirty-four (34) minutes thirty (30) seconds west along the south line of the Southwest Quarter (SW ¼) of said Section Thirteen (13) a distance of eight hundred twenty-one and eighty-one hundredths (821.81) feet to the place of beginning of this description.

Containing 36.269 acres, more or less. Subject to easements and restrictions of record.

6. Tower Site – 1575 N. Main Street, with a tower height not to exceed 130 feet, and more particularly described as:

All that part of the Northeast Quarter of Section 4, Township 36 North, Range 6 East, Elkhart Township, Elkhart County, Indiana, described as: Commencing at the Northeast corner of said Section 4; thence North 89°34'50" West 834.10 feet along the North line of said Section 4 to a point on the centerline of Indiana State Road 15 (60 feet wide); thence South 00°09'42" East 1080.92 feet along said centerline to a point; thence North 89°52'51" West 206.30 feet to THE PLACE OF BEGINNING OF THIS DESCRIPTION; thence South 00°07'09" West 50.00 feet to a point; thence North 89°52'51" West 50.00 feet to a point; thence North 89°52'51" East 50.00 feet to the place of beginning.

7. Tower Site – 1036 Lincolnway East, with a tower height not to exceed 150 feet, and more particularly described as:

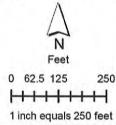
Commencing at a 5/8" diameter rebar in concrete marking the apparent Northeasterly corner of Lot 36 in Schadt's Lincoln Highway 3rd Addition and an interior corner of said parent tract; thence South 43 degrees 53 minutes 27 seconds East (bearing based on "Grid" North) on the Northeasterly line of Schadt's Lincoln Highway 3rd Addition and a Southwesterly line of said parent tract, a distance of 105.00 feet to a Southeasterly corner of said parent tract; thence North 46 degrees 06 minutes 33 seconds East on the Southeasterly line of said parent tract, a distance of 235.30 feet to the POINT OF BEGINNING; thence South 89 degrees 03 minutes 33 seconds West 48.90 feet; thence North 00 degrees 56 minutes 27 seconds West 50.00 feet; thence North 89 degrees 03 minutes 33 seconds East 72.00 feet to the East line of said parent tract; thence South 00 degrees 56 minutes 27 seconds East on the East line of said parent tract, a distance of 28.50 feet to a Southeasterly corner thereof; thence South 46 degrees 06 minutes 33 seconds West on the aforesaid Southeasterly line of said parent tract, a distance of 31.55 feet to the point of beginning, containing 3351.71 square feet, or 0.08 acre, more or less.



The Downtown District begins at a point at the intersection of the east right of way line of the first north/south alley east of Main Street and the north right of way line of the first east/west alley south of Pike Street; thence south along the east right of way line of the first north/south alley east of Main Street to its intersection with the north right of way line of Jefferson Street; thence west along the north right of way line of Jefferson Street to its intersection with the west right of way line of the first north/south alley west of Main Street; thence north along the west right of way line of the first north/south alley west of Main Street to its intersection with Lincoln Avenue; thence east along the north right of way line of Lincoln Avenue, to its intersection with the west right of way line of Main Street; thence north along the west right of way line of Main Street, to the north right of way line of the first east/west alley south of Pike Street to the point of beginning.

Downtown District Appendix K

2006 Aerial Photo



The City of Goshen Planning & Zoning

204 East Jefferson Street, Goshen, Indiana 46528 Phone: 574-534-3600 Fax: 574-533-8626 Goshen Zoning Ordinance

Appendix L

Main Street List: Downtown District Examples of Existing Pre-1910 Buildings Showing Architectural Style, Design and/or Materials

Address	Year Built	Description
136 N Main	1890	brick, stone
134 N Main	1890	upper level, brick, stone
116 N Main	1891	upper level, stone
114 N Main	1890	upper level, brick, wood, stamped metal
112 N Main	1890	stucco, wood, stamped metal, brick, excluding upper level windows
110 N Main	1890	upper level, brick, wood, stamped metal
108 N Main	1890	brick, wood, stamped metal, stamped tin
106 N Main	1890	upper level, brick, wood, stamped metal
102 N Main	1900	stone
102 S Main	1876	brick, wood, stamped metal, cast iron, excluding upper windows
104 S Main	1876	brick, wood, stamped metal, excluding upper windows
106 S Main	1880	upper level, brick, wood, stamped metal
108 S Main	1880	upper level, brick, wood, stamped metal
110 S Main	1880	upper level, brick, wood, stamped metal
119 S Main	1890	upper level, brick, wood, stamped metal
120 S Main	1880/1938	upper level, brick, wood, stamped metal
121 S Main	1890	upper level, brick, wood, stamped metal
124 S Main	1888	brick, wood, stamped metal, cast iron
125 S Main	1878	brick, wood, stamped metal
127 S Main	1880	wood, stamped metal, stamped tin, brick
128 S Main	1890/1960	lower level, marble, glass
129 S Main	1880	marble, brick, cast iron, wood, stamped metal
130 S Main	1885	upper level, brick
132 S Main	1885	upper level, brick, wood, stamped metal
133 S Main	1880	upper level, brick, wood, stamped metal
135 S Main	1880	brick, wood, stamped metal, cast iron, stamped tin
136 S Main	1885	brick, wood, stamped metal
201 S Main	1880	brick, wood, stamped metal

202 S Main	1882	upper level, brick, wood, stamped metal
203 S Main	1880	brick, wood, stamped metal
204 S Main	1882	brick, wood, stamped metal, glass
206 S Main	1880	upper level, brick
207 S Main	1880	upper level, brick, wood, stamped metal
208 S Main	1880	upper level, brick
211 S Main	1880	stone, brick, wood
212 S Main	1907	upper level, brick, stone
213 S Main	1880	stone, brick, wood, stamped metal
214 S Main	1907	upper level, brick, stone
215 S Main	1884/1930*	upper level, brick, stone, wood
		*Completely reconstructed, but similar to original building.
216 S Main	1907	upper level, brick, stone
220 S Main	1900	upper level, brick, stone
223 S Main	1890	brick, wood, stamped metal
225 S Main	1890	upper level, brick, stamped tin
227 S Main	1890	upper level, brick, stamped tin
228 S Main	1882	upper level, brick, wood, stamped metal